The Washington Post

The Fix (https://www.washingtonpost.com/news/the-fix/) Most of Trump's charts skew the data. And not always in his favor.





By John Muyskens (https://www.washingtonpost.com/people/john-muyskens/) Oct. 21, 2016

> onald Trump's campaign is obsessed with favorable poll results, as evidenced by a graphic deluge on official social media channels. It's a marked difference from their Democratic rival who has led polling averages throughout most of the campaign. And while neither candidate has a

perfect record when it comes to

(https://www.washingtonpost.com/graphics/politics/2016-election/factchecker/) spinning the data

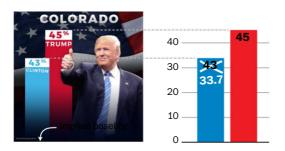
(https://www.washingtonpost.com/graphics/politics/2016-election/factchecker/), only the Trump campaign has used a combination of cherrypicked polls and misleading data visualization to paint a cheerier picture of its prospects on Election Day.

Donald Trump's campaign has posted more than 40 bar-chart graphics showing favorable poll results. Here's a chart the campaign tweeted on Oct. 5

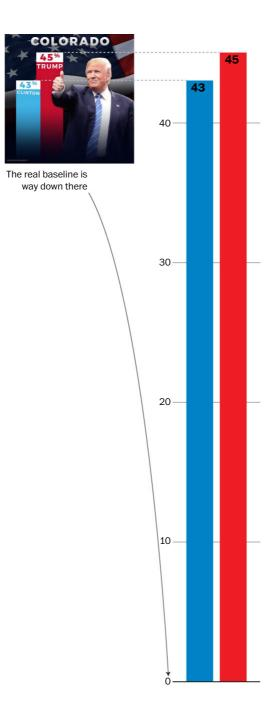
(https://twitter.com/realDonaldTrump/status/783808918824681472). Notice anything strange about it?



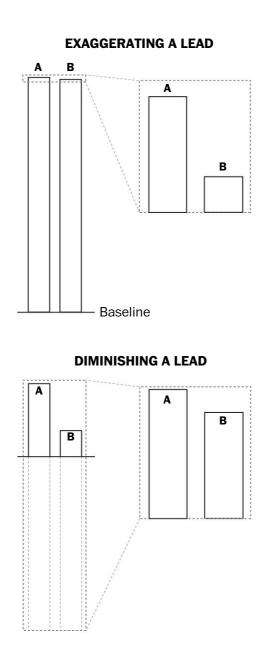
How tall are the bars in the chart? Instead of ending at a clearly defined baseline, the bars fade to black. But if we add a baseline at the bottom of the graphic, the implied scale doesn't match the numbers.



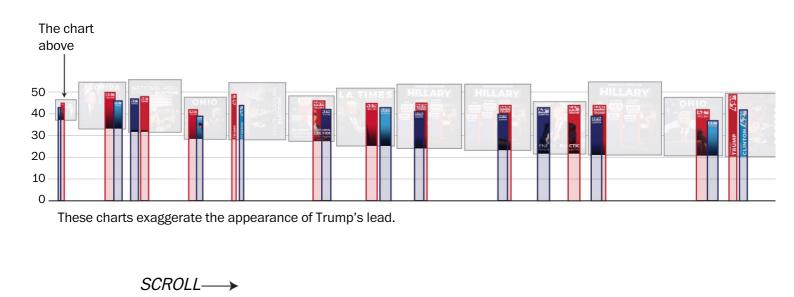
The chart visually inflates Trump's two point lead to over 11 points. If we adjust our scale to match the data, where would the baseline end up? In other words, how tall should the bars actually be?



Data visualization can help people understand information by representing data with graphical properties such as size, shape or color. Bar charts represent data using length. This means that if the bars don't begin at zero, comparisons between bar lengths will distort the data — and a reader's comprehension of the numbers. In the extreme example below, bars A and B are nearly equal in length but we can exaggerate A's lead over B by cutting off the scale. The distortion can also work in reverse.



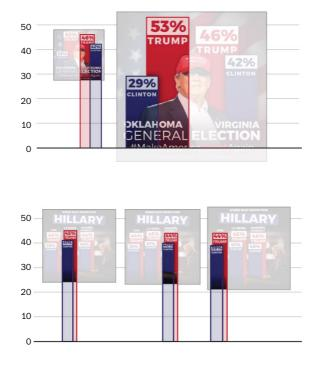
Trump's charts often distort comparisons by hiding or misplacing the baseline, mostly exaggerating his lead, but sometimes diminishing it. Here's what happens when we put all of Trump's charts on the same scale:



Some of Trump's charts fade to black or otherwise obscure the baseline, while others imply a baseline that doesn't match the data the charts purport to display.



The implied scales on Trump's charts vary wildly even within the same graphic. The distortion is not always beneficial to Trump — some charts make Trump's lead over Clinton appear smaller rather than larger.



One chart, from a July 18 tweet

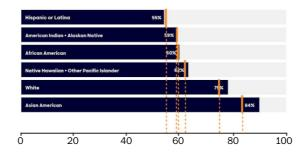
(https://twitter.com/realDonaldTrump/status/755176368783187969) showing a Trump lead among members of the military, accurately displayed the data. The graphic doesn't name a source, but the data appears to come from a Military Times poll

(http://www.usatoday.com/story/military/election/2016/07/17/militarytimes-survey-donald-trump-hillary-clinton/87024898/) of "active-duty troops, reservists and National Guard personnel," including third-party and write-in candidates.



What about Hillary Clinton?

ThreeClimbon_Icampaign posts charts sparingly compared to the Trump. **They use data visualization to illustrate campaign issues and policy, rather** than poll numbers. For example, here's a bar chart from the campaign's Instagram account, posted in April (https://www.instagram.com/p/BEHAc8vEPjV/).



Clinton's bar chart, which compares wage gaps between men and women by race, also has scale issues. The chart uses light gray bars to represent 100 percent of the median wage of white men. The bar comparing the median wage of Asian American women to that of white men is labeled 84 percent but reaches nearly 90 percent. This scale error makes the wage gap appear smaller than the data suggests it really is.

The bottom line

Bar charts should always have a clear baseline, representing zero on the scale. Bar charts must begin at zero to avoid distorting length comparisons. Whether you are viewing or creating a data visualization, check that the chosen scale does not distort the data. For bar charts, a zero baseline is the difference between data visualization and data spin.

Date posted	Trump margin	Pollster		
July 18	+29	Military Times	Military	C (https://twitter.com/realDonaldTrump/status/755176368783187
July 25	+3	PPP	Ohio	C (https://twitter.com/realDonaldTrump/status/757688331597668
July 25	+11	CNN/ORC	Other	C (https://twitter.com/realDonaldTrump/status/757650904896139

All of Trump's charts

July 25+5CNN/ORCNationalC (https://twitter.com/realDonaldTrump/status/7576180486July 25+4LA Times/USCNationalC (https://twitter.com/realDonaldTrump/status/7576180486July 25+4Morning ConsultNationalC (https://twitter.com/realDonaldTrump/status/7576180486July 25+4Morning ConsultNationalC (https://twitter.com/realDonaldTrump/status/7576180486July 26+9.4InsideSources/NHN.H.C (https://twitter.com/realDonaldTrump/status/758004154July 26+5Rasmussen Reports/KTNVTVNev.C (https://www.instagram.com/p/BIVN8_uDXx0/)July 26+9.4InsideSources/NH JournalN.H.C (https://www.facebook.com/DonaldTrump/photos/a.488852July 27+7LA Times/USCNationalC (https://twitter.com/realDonaldTrump/status/7583504704Aug. 1+24RABA ResearchOklaC (https://twitter.com/realDonaldTrump/status/7602136288Aug. 1+4RABA ResearchVa.C (https://twitter.com/realDonaldTrump/status/7603318413Aug. 1+2Florida Attantic UniversityFla.C (https://twitter.com/realDonaldTrump/status/7693318413Aug. 11LA Times/USCNationalC (https://twitter.com/realDonaldTrump/status/7693318413Aug. 13Florida Chamber of CommerceFla.C (https://twitter.com/realDonaldTrump/status/7693318413Aug. 14LA Times/USCNationalC (https://twitter.com/realDonaldTrump/status/7693318413Aug. 13LA Times/USCNationalC (https://twitter.com/real	
July 25+4Morning ConsultNationalC* (https://twitter.com/realDonaldTrump/status/7576180484July 26+9.4InsideSources/NHN.H.C* (https://twitter.com/realDonaldTrump/status/758004154July 26+5Rasmussen Reports/KTNV-TVNev.C* (https://twitter.com/realDonaldTrump/status/758004154July 26+9.4InsideSources/NH JournalN.H.C* (https://www.facebook.com/DonaldTrump/photos/a.488852July 27+7LA Times/USCNationalC* (https://twitter.com/realDonaldTrump/status/758350470-July 27+7LA Times/USCNationalC* (https://twitter.com/realDonaldTrump/status/7602136283Aug. 1+24RABA ResearchOkla.C* (https://twitter.com/realDonaldTrump/status/7602136283Aug. 1+4RABA ResearchVa.C* (https://twitter.com/realDonaldTrump/status/7602136283Aug. 24+2Florida Atlantic UniversityFla.C* (https://twitter.com/realDonaldTrump/status/7603318413Aug. 43Florida Chamber of CommerceFla.C* (https://twitter.com/realDonaldTrump/status/7693318413Aug. 41LA Times/USCNationalC* (https://twitter.com/realDonaldTrump/status/7693318413Aug. 43LA Times/USCNationalC* (https://twitter.com/realDonaldTrump/status/7693318413Sept. 2+3LA Times/USCNationalC* (https://twitter.com/realDonaldTrump/status/7693318413Sept. 2+3LA Times/USCNationalC* (https://twitter.com/realDonaldTrump/status/7693318413	64829
July 26+9.4InsideSources/NHN.H. ImsideSources/NHCf (https://twitter.com/realDonaldTrump/status/758004154.July 26+5Rasmussen Reports/KTNV-TVNev.Cf (https://www.instagram.com/p/BIVN8_uDXx0/)July 26+9.4InsideSources/NH JournalN.H.Cf (https://www.facebook.com/DonaldTrump/photos/a.488852: type=3&theater)July 27+7LA Times/USCNationalCf (https://twitter.com/realDonaldTrump/status/758350470-Aug. 1+24RABA ResearchOkla.Cf (https://twitter.com/realDonaldTrump/status/7602136283Aug. 1+4RABA ResearchVa.Cf (https://twitter.com/realDonaldTrump/status/7602136283Aug. 1+4RABA ResearchVa.Cf (https://twitter.com/realDonaldTrump/status/7602136283Aug. 1+4RABA ResearchVa.Cf (https://twitter.com/realDonaldTrump/status/7602136283Aug. 4:2Florida Atlantic UniversityFla.Cf (https://twitter.com/realDonaldTrump/status/7603318413Aug. 4:3Florida Chamber of CommerceFla.Cf (https://twitter.com/realDonaldTrump/status/7693318413Aug. 4:1LA Times/USCNationalCf (https://twitter.com/realDonaldTrump/status/7693318413Sept. 2+3LA Times/USCNationalCf (https://twitter.com/realDonaldTrump/status/7693318413Sept. 2+3LA Times/USCNationalCf (https://twitter.com/realDonaldTrump/status/7693318413Sept. 2+3LA Times/USCNationalCf (https://twitter.com/realDonaldTrump/status/7693318413Sept. 2+3LA	64829
JournalJournalJuly 26+5Rasmussen Reports/KTNV-TVNev.C (https://www.instagram.com/p/BIVN8_uDXx0/)July 26+9.4InsideSources/NH JournalN.H.C (https://www.facebook.com/DonaldTrump/photos/a.488852; type=3&theater)July 27+7LA Times/USCNationalC (https://twitter.com/realDonaldTrump/status/7602136283Aug. 1+24RABA ResearchOkla.C (https://twitter.com/realDonaldTrump/status/7602136283Aug. 1+4RABA ResearchVa.C (https://twitter.com/realDonaldTrump/status/7602136283Aug. 1+4RABA ResearchVa.C (https://twitter.com/realDonaldTrump/status/7602136283Aug. 24+2Florida Atlantic UniversityFla.C (https://twitter.com/realDonaldTrump/status/7693318413Aug. 43Florida Chamber of CommerceFla.C (https://twitter.com/realDonaldTrump/status/7693318413Aug. 41LA Times/USCNationalC (https://twitter.com/realDonaldTrump/status/7693318413Aug. 41+1UPI/CVoterNationalC (https://twitter.com/realDonaldTrump/status/7693318413Sept. 2+3LA Times/USCNationalC (https://twitter.com/realDonaldTrump/status/7693318413Sept. 2+3LA Times/USCNationalC (https://twitter.com/realDonaldTrump/status/7693318413Sept. 2+3LA Times/USCNationalC (https://twitter.com/realDonaldTrump/status/7693318413Sept. 2+3LA Times/USCNationalC (https://twitter.com/realDonaldTrump/status/7693318413	64829
Reports/KTNV+TV July 26 +9.4 InsideSources/NH N.H. Image: Comparison of the compariso	17553
Journal(https://www.facebook.com/DonaldTrump/photos/a.488852July 27+7LA Times/USCNationalC* (https://twitter.com/realDonaldTrump/status/7583504700Aug. 1+24RABA ResearchOkla.C* (https://twitter.com/realDonaldTrump/status/7602136283Aug. 1+4RABA ResearchVa.C* (https://twitter.com/realDonaldTrump/status/7602136283Aug. 1+4RABA ResearchVa.C* (https://twitter.com/realDonaldTrump/status/7602136283Aug. 1+4RABA ResearchVa.C* (https://twitter.com/realDonaldTrump/status/7602136283Aug. 24+2Florida Atlantic UniversityFla.C* (https://twitter.com/realDonaldTrump/status/7693318413Aug. 26+3Florida Chamber of CommerceFla.C* (https://twitter.com/realDonaldTrump/status/7693318413Aug. 26+1LA Times/USCNationalC* (https://twitter.com/realDonaldTrump/status/7693318413Sept. 2+3LA Times/USCNationalC* (https://twitter.com/realDonaldTrump/status/7693318413Sept. 2+3LA Times/USCNationalC* (https://twitter.com/realDonaldTrump/status/7693318413	
Aug. 1 +24 RABA Research Okla. C (https://twitter.com/realDonaldTrump/status/7602136288 Aug. 1 +4 RABA Research Va. C (https://twitter.com/realDonaldTrump/status/7602136288 Aug. 1 +4 RABA Research Va. C (https://twitter.com/realDonaldTrump/status/7602136288 Aug. 24 +2 Florida Atlantic University Fla. C (https://twitter.com/realDonaldTrump/status/7685784782 Aug. 26 +3 Florida Chamber of Commerce Fla. C (https://twitter.com/realDonaldTrump/status/7693318413 Aug. 26 +1 LA Times/USC National C (https://twitter.com/realDonaldTrump/status/7693318413 Sept. 2 +3 LA Times/USC National C (https://twitter.com/realDonaldTrump/status/7693318413 Sept. 2 +3 LA Times/USC National C (https://twitter.com/realDonaldTrump/status/7693318413 Sept. 2 +3 LA Times/USC National C (https://twitter.com/realDonaldTrump/status/7693318413	20724
Aug. 1 +4 RABA Research Va. C (https://twitter.com/realDonaldTrump/status/7602136288 Aug. 24 +2 Florida Atlantic University Fla. C (https://twitter.com/realDonaldTrump/status/7685784782 Aug. 24 +3 Florida Chamber of Commerce Fla. C (https://twitter.com/realDonaldTrump/status/7693318413 Aug. 26 +1 LA Times/USC National C (https://twitter.com/realDonaldTrump/status/7693318413 Aug. 26 +1 UPI/CVoter National C (https://twitter.com/realDonaldTrump/status/7693318413 Sept. 2 +3 LA Times/USC National C (https://twitter.com/realDonaldTrump/status/7693318413 Sept. 2 +3 LA Times/USC National C (https://twitter.com/realDonaldTrump/status/7693318413 Sept. 2 +3 LA Times/USC National C (https://twitter.com/realDonaldTrump/status/7693318413	02408
Aug. 24 +2 Florida Atlantic University Fla. Image: Comparison of Commerce Aug. 43 Florida Chamber of Commerce Fla. Image: Commerce Fla. Image: Commerce Aug. 41 LA Times/USC National Image: Commerce Fla. Image: Commerce Aug. 41 UPI/CVoter National Image: Commerce Fla. Image: Commerce Aug. 41 UPI/CVoter National Image: Commerce Fla. Image: Commerce Sept. 2 +3 LA Times/USC National Image: Commerce Fla. Image: Commerce Sept. 2 +3 LA Times/USC National Image: Commerce Image: Commerce Image: Commerce Sept. 2 +3 LA Times/USC National Image: Commerce	26779
24 University Aug. +3 Florida Chamber of Commerce Fla. Image: Ima	26779
26 of Commerce Aug. +1 LA Times/USC National C* (https://twitter.com/realDonaldTrump/status/7693318413 Aug. +1 UPI/CVoter National C* (https://twitter.com/realDonaldTrump/status/7693318413 Sept. 2 +3 LA Times/USC National C* (https://twitter.com/realDonaldTrump/status/7693318413	66458
26 Aug. +1 UPI/CVoter National C* (https://twitter.com/realDonaldTrump/status/7693318413) 26 +3 LA Times/USC National C* (https://twitter.com/realDonaldTrump/status/7693318413) Sept. 2 +3 LA Times/USC National C* (https://twitter.com/DonaldTrump/photos/a.488852)	16687
26 Sept. 2 +3 LA Times/USC National Cr (https://www.facebook.com/DonaldTrump/photos/a.488852: type=3&theater)	16687
(https://www.facebook.com/DonaldTrump/photos/a.488852: type=3&theater)	16687
Cont Q +99 NDC* Other C (https://twitter.com/realDevaldTy/www./status/779979995	20724
Sept. 8+22NBC*OtherC* (https://twitter.com/realDonaldTrump/status/7739723056)	42913
Sept. +5 Bloomberg Ohio 12	
Sept. +4 JMC Analytics Fla. C (https://twitter.com/realDonaldTrump/status/776058538: 14	37452
Sept. +4 Quinnipiac Ohio Image: Comparison of the sector of the s	20724
Sept. +4 Quinnipiac Ohio C [*] (https://www.instagram.com/p/BKVty7zD9M2/) 14	
Sept. +3 Suffolk N.C. C (https://www.instagram.com/p/BKVtvPojtXc/) 14	

Date posted	Trump margin	Pollster		
Sept. 16	+4	Emerson	Colo.	C (https://twitter.com/TeamTrump/status/776875054936317953)
Sept. 16	+4	CNN/ORC	Fla.	C (https://twitter.com/TeamTrump/status/776866520030937088)
Sept. 17	+2	Monmouth	Nev.	(https://www.facebook.com/DonaldTrump/photos/a.488852220724 type=3&theater)
Sept. 18	+2	Emerson	National	C (https://twitter.com/TeamTrump/status/777540363670155271)
Sept. 19	+7	LA Times/USC	National	C (https://twitter.com/TeamTrump/status/778061141507321856)
Sept. 21	+3	Suffolk	Ohio	C (https://twitter.com/TeamTrump/status/778633414777839616)
Sept. 22	+5	Rasmussen Reports	National	C (https://www.instagram.com/p/BKrLqlSjnkm/?hl=en)
Sept. 22	+5	FOX News	Ohio	C (https://www.instagram.com/p/BKqYtLYDnBa/)
Sept. 22	+13	FOX News	Nev.	C (https://twitter.com/TeamTrump/status/778956014360166401)
Oct. 5	+2	Reuters/Ipsos	Ariz.	C (https://twitter.com/realDonaldTrump/status/783808918824681
Oct. 5	+2	Reuters/Ipsos	Colo.	C (https://twitter.com/realDonaldTrump/status/783808918824681
Oct. 5	+7	Reuters/Ipsos	lowa	C (https://twitter.com/realDonaldTrump/status/783808918824681
Oct. 5	+13	Reuters/Ipsos	Ga.	C (https://twitter.com/realDonaldTrump/status/783808918824681
Oct. 5	+5	Reuters/Ipsos	S.C.	C (https://twitter.com/realDonaldTrump/status/78380392405035
Oct. 18	+2	LA Times/USC	National	C (https://twitter.com/TeamTrump/status/788454619106021376)

*This appears to be the partial results of a non-scientific Twitter poll (http://www.nbcnews.com/storyline/commander-in-chief-forum). The Trump campaign did not respond to a request for clarification about the source of this poll.

More stories

The 2016 Election Fact Checker (https://www.washingtonpost.com/graphics/politics/2016election/fact-checker/)

The true, the false and everything in between.